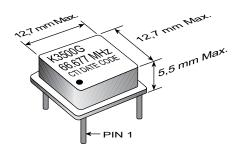
K3500G Series

8 pin DIP, 3.3 Volt, CMOS, Clock Oscillator

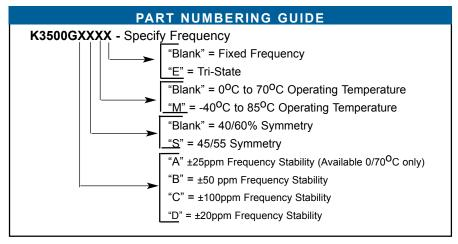


THIS PRODUCT IS NOT RECOMMENDED FOR NEW DESIGNS. PLEASE REFER TO THE M3H PRODUCT SERIES.

- 4-pin Package, Compatible with 8-pin DIL
- 1.0MHz to 70MHz Frequency Range
- CMOS Compatible Tight Symmetry (45/55%) Available
- Tri-State Option Available
- ±100ppm Stability Standard K3500GC Tighter Stabilities Available
 ±25ppm Stability:- K3500GA
 ±50ppm Stability:- K3500GB
- Case Ground for EMI Protection



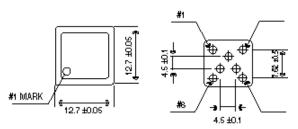
	ELECTRICAL SPECIFICATIONS		
MODEL	K3500GA	K3500GB	K3500GC
Frequency Range (MHz)	1.0 to 125		
Frequency Stability (ppm)			
Overall	Inclusive of calibration, temperature, voltage, load, shock,vibration, aging		
0°C to 70°C	±25	±50	±100
-40°C to 85°C	N/A	±50	±100
Temperature Range (°C)			
Operating	-40°C to +85°C		
Storage	-55°C to +125°C		
Supply Voltage (V)	+3.3 ±5%		
Supply Current (mA)	<30		
Output CMOS			
"0" Level (V _{OL})	0.9 V _{CC}		
"1" Level (V _{OH})	0.1 V _{CC}		
Load	Up to 80MHz 50pF; >80MHz 30pF		
T _R & T _F (ns)	<10		
Symmetry (%)	40/60		
Jitter (Typical)	10ps RMS @ 100MHz		
Start up Time (ms)	<10		



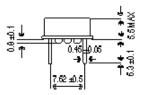
MtronPTI reserves the right to make changes to the product(s) and service(s) described herein without notice. No liability is assumed as a result of their use or application.



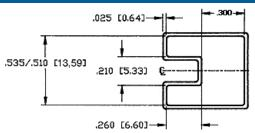
THIS PRODUCT IS NOT RECOMMENDED FOR NEW DESIGNS. PLEASE REFER TO THE M3H PRODUCT SERIES.



PIN	FUNCTION	
1	N/C / Tri-State	
2	Ground	
3	Output	
4	+ V _{CC}	



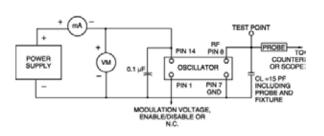
SHIPPING TUBE CROSS SECTION



ALL DIMENSIONS ARE INSIDE

OUTPUT WAVEFORM

TEST CIRCUIT DIAGRAM



MECHANICAL AND ENVIRONMENTAL SPECIFICATIONS				
TEST METHODS	REFERENCE PROCEDURES	DESCRIPTION		
Temperature Cycle	MIL-STD-833, Mtd 1010, Cond. B	-55°C to +125°C; Air-to-Air; 100 cycles; 10 min. dwell		
Mechanical Shock	MIL-STD-883, Mtd 2002, Cond. B	1500 g's		
Vibration	MIL-STD 883, Mtd 2007, Cond. B	20-2000 Hz; 0.06 inch; 15g's; 3 planes		
Humidity Steady State	MIL-STD-202, Mtd 103	40°C; 90%-95% R.H.; 56 days		
Thermal Shock	MIL-STD-883, Mtd 1011.7 Cond. B	100°C to 0°C; Water-to-Water; 15 cycles		
Electrostatic Discharge	MIL-STD-883, Mtd 3015 Class II	2 KV to 4 KV Threshold		
Solderability	MIL-STD-883, Mtd 2022.2	Solder dip; Meniscograph Criteria		
Hermeticity	MIL-STD-883, Mtd 1014.8, Cond. A1	Mass spectro. 2 x 10-8 atmos. CC/sec He		
Resistance to Soldering	MIL-STD-202, Mtd 210D, Cond. J	235°C; 30 seconds		
Lead Integrity	MIL-STD-883, Mtd 2004.5, Cond. A, B1	Lead tension & bend stress		
Marking Permanence	MIL-STD-883, Mtd 2015.8	Resistance to solvents		
Life Test	MIL-STD-883, Mtd 1005.6	125°C, powered, 1000 hours minimum		

MtronPTI reserves the right to make changes to the product(s) and service(s) described herein without notice. No liability is assumed as a result of their use or application.